

# CAUTIONS REGARDING FORWARD-LOOKING STATEMENTS

#### **Forward-Looking Statements**

This communication contains forward-looking statements within the meaning of the "safe harbor" provisions of the Private Securities Litigation Reform Act of 1995, including with respect to the anticipated timing, completion and effects of the proposed merger between FormFactor and Cascade Microtech. These statements are based on management's current expectations and beliefs, and are subject to a number of factors and uncertainties, many of which are beyond FormFactor's and Cascade Microtech's control, that could cause actual results to differ materially from those described in the forward-looking statements. These forward-looking statements include, but are not limited to, statements about: future financial and operating results; benefits of the transaction to customers, shareholders and employees; potential synergies and cost savings; the ability of the combined company to drive growth and expand customer and partner relationships; and other statements regarding the proposed transaction. Forward-looking statements may contain words such as "may," "might," "will," "could," "should," "expect," "plan," "anticipate," "believe," "estimate," "predict," "intend" and "continue," the negative or plural of these words and similar expressions, and include the assumptions that underlie such statements. The following factors, among others, could cause actual results to differ materially from those described in the forward-looking statements: the timing to consummate the proposed merger; failure of the Cascade Microtech shareholders to approve the proposed merger; the terms and availability of the proposed financing arrangements; the risk that a condition to closing of the merger may not be satisfied; failure to achieve regulatory approval or the risk that it is obtained subject to conditions that are not anticipated; the challenges and costs of closing, integrating, restructuring and achieving anticipated synergies; the ability to retain key employees, customers and suppliers; the diversion of management time on merger-related issues; and changes in FormFactor's or Cascade Microtech's future cash requirements, capital requirements, results of operations, financial conditions and/or cash flows, and other factors, including those set forth in the most current Annual Report on Form 10-K, Quarterly Report on Form 10-Q and Current Reports on Form 8-K filed by FormFactor and Cascade Microtech with the U.S. Securities and Exchange Commission (the "SEC"), under the caption "Risk Factors" and elsewhere. All forwardlooking statements are based on management's estimates, projections and assumptions as of the date hereof. No assurances can be given that any of the events anticipated by the forward-looking statements will transpire or occur, or if any of them do so, what impact they will have on the results of operations or financial condition of FormFactor or Cascade Microtech. Unless required by law, FormFactor and Cascade Microtech are under no obligation (and expressly disclaim any such obligation) to update or revise their forward-looking statements whether as a result of new information, future events, or otherwise.



# ADDITIONAL INFORMATION AND WHERE TO FIND IT; PARTICIPANTS IN THE SOLICITATION

#### No Offer or Solicitation

This communication does not constitute an offer to sell or the solicitation of an offer to buy any securities or a solicitation of any vote or approval with respect to the proposed merger or otherwise. No offer of securities shall be made except by means of a prospectus meeting the requirements of Section 10 of the Securities Act of 1933, as amended.

#### Additional Information and Where to Find It


In connection with the proposed merger, FormFactor intends to file a registration statement on Form S-4, which will include a preliminary prospectus, related materials to register the shares of FormFactor common stock to be issued in the merger and other documents concerning the proposed merger, and Cascade Microtech intends to file a proxy statement/prospectus and other documents concerning the proposed merger with the SEC. INVESTORS AND SECURITY HOLDERS ARE URGED TO READ THE REGISTRATION STATEMENT, THE PROXY STATEMENT/PROSPECTUS AND ANY OTHER RELEVANT DOCUMENTS TO BE FILED WITH THE SEC CAREFULLY AND IN THEIR ENTIRETY WHEN THEY BECOME AVAILABLE BECAUSE THEY WILL CONTAIN IMPORTANT INFORMATION ABOUT FORMFACTOR, CASCADE MICROTECH, AND THE PROPOSED MERGER. Investors and security holders will be able to obtain free copies of the registration statement and the proxy statement/prospectus (when they are available) and any other documents filed by FormFactor and Cascade Microtech with the SEC at the SEC's website at www.sec.gov. Copies of documents filed with the SEC by FormFactor may also be obtained for free by contacting FormFactor Investor Relations by mail at FormFactor Inc., Investor Relations, 7005 Southfront St., Livermore, California 94551, Attention: Investor Relations or by going to FormFactor's Investor Relations by mail at Cascade Microtech, Inc., 9100 SW Gemini Drive, Beaverton, Oregon 97008, Attention: Investor Relations or by going to Cascade Microtech's Investor Relations page on its corporate web site at www.CascadeMicrotech.com. The contents of the websites referenced above are not deemed to be incorporated by reference into the registration statement or the proxy statement/prospectus.

#### Participants in the Solicitation

Cascade Microtech and FormFactor and their respective executive officers and directors may be deemed to be participants in the solicitation of proxies from Cascade Microtech shareholders with respect to the transactions contemplated by the merger agreement. Information regarding the persons who may, under the rules of the SEC, be deemed participants in the solicitation of Cascade Microtech security holders in connection with the proposed merger will be set forth in the registration statement and the proxy statement/prospectus when filed with the SEC. Information regarding Cascade Microtech's executive officers and directors is included in Cascade Microtech's Annual Report on Form 10-K for the year ended December 31, 2014, filed with the SEC on March 12, 2015, and its proxy statement for its 2015 annual meeting of shareholders, filed with the SEC on April 6, 2015. Information regarding FormFactor's executive officers and directors is included in FormFactor's Annual Report on Form 10-K for the year ended December 27, 2014, filed with the SEC on March 6, 2015, its proxy statement for its 2015 annual meeting of shareholders, filed with the SEC on March 19, 2015 and its Current Report on Form 8-K, filed with the SEC on August 7, 2015. Copies of the foregoing documents may be obtained as provided above. Certain executive officers and directors of Cascade Microtech and FormFactor have interests in the transaction that may differ from the interests of Cascade Microtech and FormFactor shareholders generally, respectively. These interests will be described in the proxy statement/prospectus and other relevant materials to be filed with the SEC when they become available.



## **INVESTMENT** THEMES



Largest supplier of semiconductor probe cards, gaining share and outpacing market growth



Aligned with technology trends in mobility, connectivity and enterprise infrastructure



Technology leadership enables customers' most critical roadmap advancements

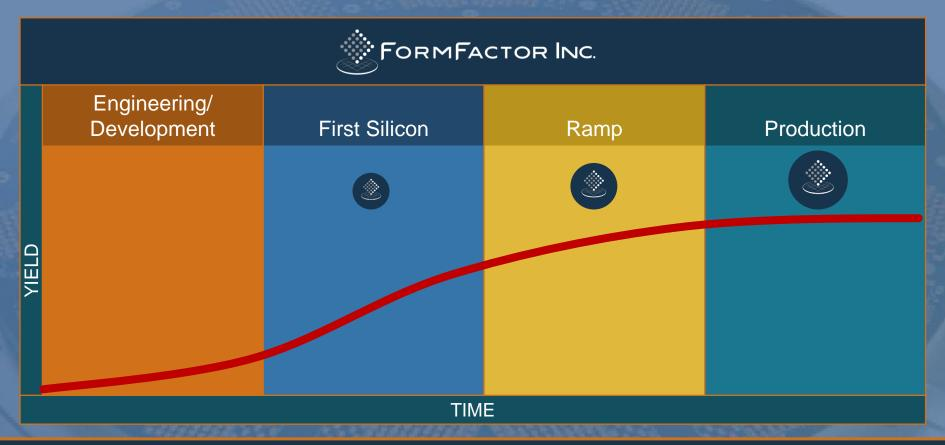


Structurally profitable financial model delivering earnings growth and positive cash flow



Cascade
Microtech
acquisition
provides scale &
diversification;
accelerates
earnings growth

### **OUR FOOTPRINT** IN THE DEVICE LIFE CYCLE

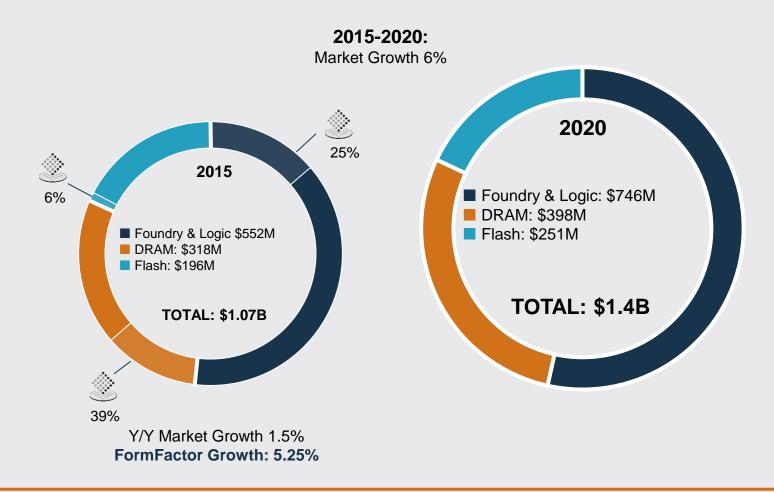




WE HELP CUSTOMERS MEASURE YIELD FROM **FIRST SILICON THROUGH PRODUCTION** 



## GAINING SHARE FOR KEY APPLICATIONS; OUTPACING MARKET GROWTH



Source: VLSIResearch 2015 Probe Card Report

# ALIGNED WITH **TECHNOLOGY TRENDS** IN MOBILITY, CONNECTIVITY AND ENTERPRISE INFRASTRUCTURE

#### **Mobility**



- Application Processors
- Mobile DRAM
- NAND Flash

~ 6% Growth

#### **Connectivity**



- Modems
- Near Field
   Communication
- Filters (BAW & SAW)
- Sensors

~ 25% Growth

#### **Enterprise**




- High Performance MPU
- Server DRAM
- NAND Flash

~ 5% Growth

Source: Gartner, company estimates

# WE ENABLE CUSTOMERS' MOST CRITICAL ROADMAP ADVANCEMENTS


#### **Foundry & Logic**



Continued adoption of Cu Pillar at foundry customers

Transition to 10nm node

#### **DRAM**



Continued growth in mobile and server

Transition to ≤ 20nm node

#### Flash



Growth in industry NAND capacity and wafer starts

Bit growth at 35-40% per year



FUTURE GROWTH FROM INCREASINGLY DEMANDING REQUIREMENTS FOR NEXT GENERATION DEVICES


### **FOUNDRY & LOGIC**



Current market share 25% of \$550M TAM; Expected 2015-2020 CAGR: 6%



Expanding mobile share with copper pillar foundry ramp



Retaining strong share at 14nm and 10nm nodes



Now shipping at "double demand" level to key customer



**EXPANDING OUR LEADERSHIP POSITION** 

#### **DRAM**



#2 Supplier with ~40% share of 2015 \$318M market



SmartMatrix in production use at all three major DRAM manufacturers; each now >10% of our sales



Continued demand in both mobile and server from DDR4 devices on ≤20nm nodes



All Q1 push-outs have shipped; market dynamics improving



FOUNDATIONAL BUSINESS WITH STRONG SHARE

### NAND FLASH



Currently hold less than 10% share of \$200M market



Leveraging FormFactor technology & scale in NAND-optimized Vector product



Vector qualified at two major NAND flash manufacturers

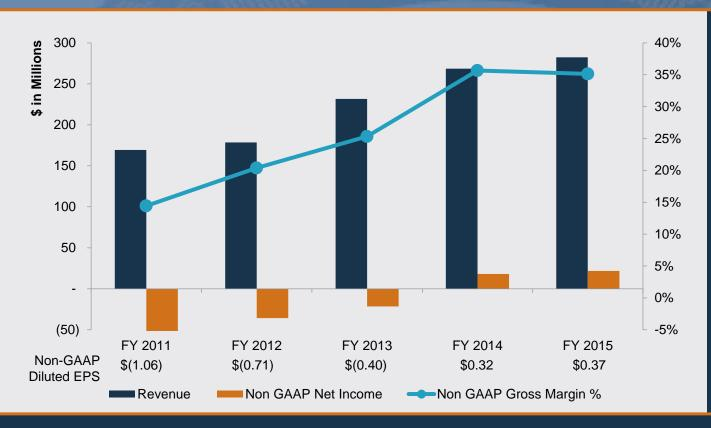


Continued industry growth in bits and wafer starts



ENTRY POINT FOR NEW GROWTH COMPONENT

### **STRONG TRACK RECORD** OF IMPROVING RESULTS



2016
EXPECTED TO BE
ANOTHER
GROWTH YEAR



DEMONSTRATED REVENUE AND EARNINGS GROWTH

### RECENT RESULTS AND OUTLOOK

	Revenue (\$M)	Gross Margin (%)**	Diluted EPS**	Cash Flow (\$M)***		
Q1 2016 ACTUAL	\$53.6M	23.3%	(\$0.11)	(\$0.4M)		
Q2 2016 GUIDANCE*	\$76M-\$80M	34%-37%	\$0.10-\$0.14	\$4M-\$6M		



#### **2016 GUIDANCE THEMES\*:**

SHORT-TERM FIRST QUARTER PERFORMANCE ISSUES HAVE BEEN RECTIFIED; PERFORMANCE EXPECTED TO IMPROVE IN Q2 AND THROUGH REMAINDER OF 2016



<sup>\*</sup>From 04/23/16 earnings call

<sup>\*\*</sup>Non-GAAP results

<sup>\*\*\*</sup>Excluding stock buyback; impact of Cascade

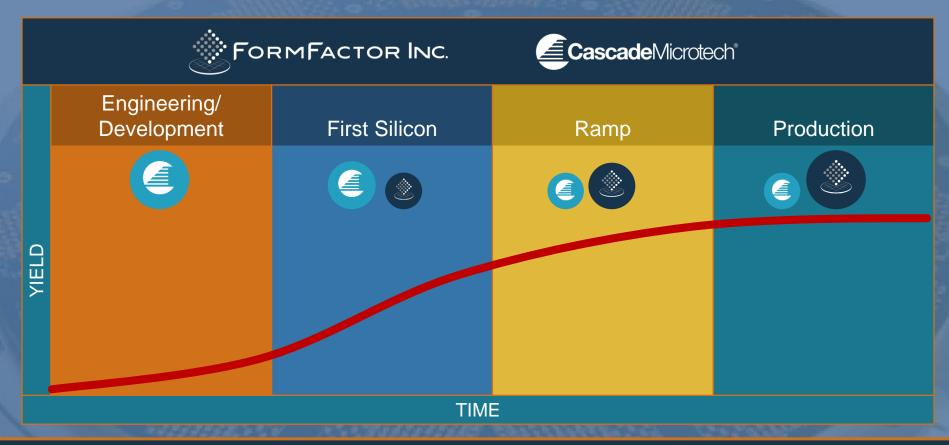
# TRANSITIONING TO BROADER TEST AND MEASUREMENT MARKET LEADER





COMBINING **COMPLEMENTARY INDUSTRY LEADERS** TO CREATE A MORE VALUABLE PLAYER

### **OUR FOOTPRINT** IN THE DEVICE LIFE CYCLE





EXTENDING OUR BREADTH THROUGH THE **COMPLETE CUSTOMER PRODUCT LIFE CYCLE** 

## BUILDING ON OUR FOUNDRY & LOGIC LEADERSHIP





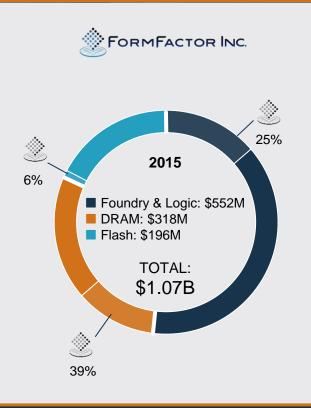


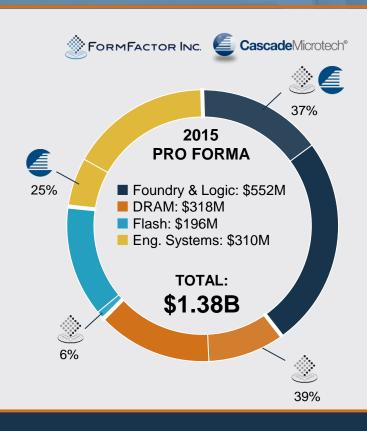
#### EXPANDING INTO ADJACENT AND GROWING RF SPACE

Source: Linley Group, June 2015



# WE WILL **FURTHER EXPAND** OUR ADDRESSABLE MARKET IN SECTORS EXPERIENCING **ABOVE-MARKET GROWTH**





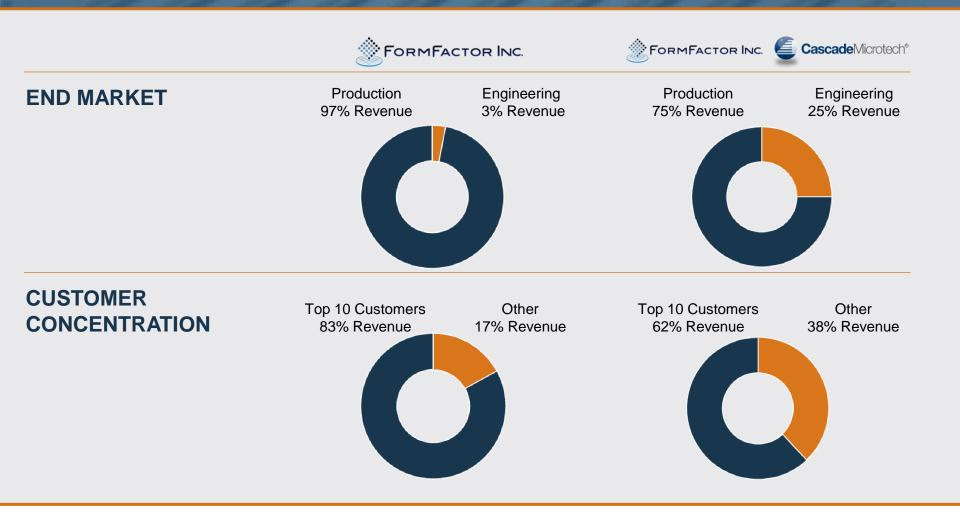


NEW \$300M OF ADDRESSABLE MARKET FORECASTED TO GROW 5-6% CAGR

Source: VLSIResearch 2015 Probe Card Report, Internal company estimates



# **DIVERSIFYING AND EXPANDING** MARKET PRESENCE AND CUSTOMER BASE



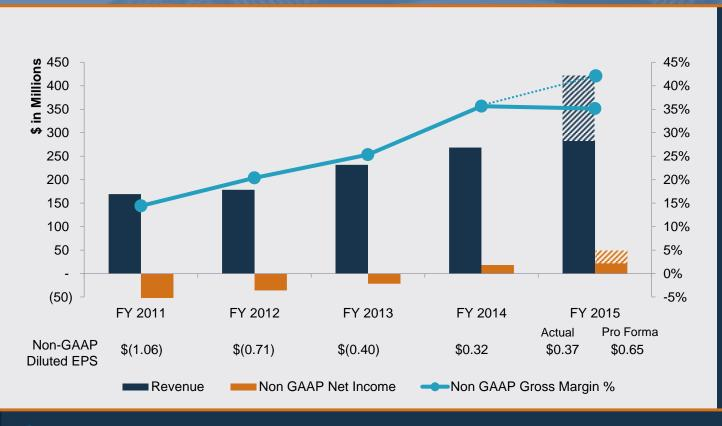
### CASCADE ACQUISITION UPDATE





HIGHLY ACCRETIVE ACQUISITION ON TRACK TO ACCELERATE EARNINGS GROWTH WITH EXPECTED CLOSING IN JUNE 2016

# **EXPANDING SCALE** AND PROVIDING SIGNIFICANT ACCRETION





DRIVING
IMPROVED
GROSS MARGINS
AND
PROFITABILITY



\$10-12M IN SYNERGIES WITHIN 18-24 MONTHS
UTILIZATION OF \$300M OF NOLS

### STRATEGIC FOCUS AREAS



## Leadership in core markers

Continue share gains along "line of sight" components in Foundry & Logic, DRAM and Flash

Leveraging existing key roadmap technologies and investments across all markets



# Enter adjacent markets


Diversify revenue stream and customer mix by leading M&A in test, measurement and yield enhancement market segments



#### Profitability

Drive greater operating efficiency by gaining economies of scale

Continue cost controls as we position the company for long term growth



### PRO FORMA 2015 RECONCILIATION

(All amounts in 000's	2015											
except per share amounts)	GAAP		Adjustments		Non-GAAP	GAAP		Adjustments		Non-GAAP	Deal (2)	Non-GAAP
		Stock-based	Amort. Of			Cascade	Stock-based	Amort. Of		Cascade	Adjustments	Pro forma
	Form Factor	Compensation	Intangibles	Other (1)	Form Factor	Microtech	Compensation	Intangibles	Restructuring	Microtech	Consolidated	Consolidated
Revenue	\$ 282,358	\$ -	\$ -	\$ -	\$ 282,358	\$ 143,978	\$ -	\$ -	\$ -	\$ 143,978	\$ -	\$ 426,336
0	05 700	2.651	40.005		00.044	00.000	156		248	00.400		470 704
Gross margin	85,738	2,051	10,825		99,214	80,086	156		248	80,490	-	179,704
GM%	30.4%				35.1%	55.6%				55.9%		42.2%
Total operating expenses	89,841	(8,924)	(2,684.0)	(798.0)	77,435	62,195	(2,669)	(2,458)	(14)	57,054	(7,000)	127,489
% of revenue	31.8%	, , ,	(2,00)	(100.0)	27.4%	43.2%	(2,000)	(2, 100)	(,	39.6%	(1,000)	29.9%
70 01 10 Volido	01.070				21.470	40.270				00.070		20.0 /0
Operating income (loss)	(4,103)	11,575	13,509	798	21,779	17,891	2,825	2,458	262	23,436	7,000	52,215
% of revenue	-1.5%				7.7%	12.4%				16.3%		12.2%
Other income (expense)	2,832			(2,561)	271	(1)				(1)	-	270
Interest expense (3.25%)	-					-					4,785	4,785
Income taxes	252				252	5,540	929.0	808	444.0	7,721	(5,791)	2,182
Net income	\$ (1,523)	\$ 11,575	\$ 13,509	\$ (1,763)	\$ 21,798	\$ 12,350	\$ 1,896	\$ 1,650	\$ (182)	\$ 15,714	\$ 8,006	\$ 45,518
	-0.5%				7.7%	8.6%				10.9%		10.7%
Weighted avg primary shares	57,850				57,850						10,431	68,281
Weighted avg fully diluted shares	59,069				59,069						10,431	69,500
	. (0.00)											
Primary EPS	\$ (0.03)				\$ 0.38							\$ 0.67
Fully diluted EPS	\$ (0.03)				\$ 0.37							\$ 0.65

<sup>(1)</sup> GAAP total operating expenses includes restructuring charges of \$559 and acquisition and integration related expenses of \$231. GAAP other income includes business interruption claim recovery of \$1,521 and gain on the sale of intellectual property of \$1,040.



<sup>(2) &</sup>quot;Deal adjustments" are based on expenses and savings that are forecasted to occur during fiscal 2015 as if the business combination had closed effective the first day of fiscal 2015. The adjustments include total operating expense synergies of \$7,000, interest expense of \$4,785 on \$150,000 of term loan debt at an annual interest rate of 3.25% and expected tax savings of \$5,791 from utilization of FormFactor's NOLs.

Assumes FormFactor will issue 10,431 shares as part of the transaction.

## 2015 EBITDA RECONCILIATION

	Fiscal Year 2015								
(Amounts in \$000's)			C	Cascade		Deal (1)			
		Form Factor		Microtech		Adjustments		Consolidated	
<u>EBITDA</u>									
GAAP Income from operations	\$	(4,103)	\$	17,891	\$	7,000	\$	20,788	
Adjustments:									
Depreciation		10,261		3,109		-		13,370	
Amortization of intangibles		13,509		2,458		-		15,967	
Stock-based compensation		11,575		2,825		-		14,400	
Restructuring		559		262		-		821	
Acquisition and acquisition related		231		-		-		231	
EBITDA	\$	32,032	\$	26,545	\$	7,000	\$	65,577	
% of revenues		11.3%						15.4%	



<sup>(1) &</sup>quot;Deal adjustments" are based on expenses and savings that are forecasted to occur during fiscal 2015 as if the business combination had closed effective the first day of fiscal 2015. The adjustments include forecasted total operating expense synergies of \$7,000.